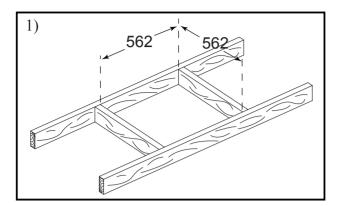
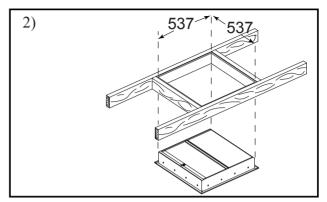
Manthorpe Building Products

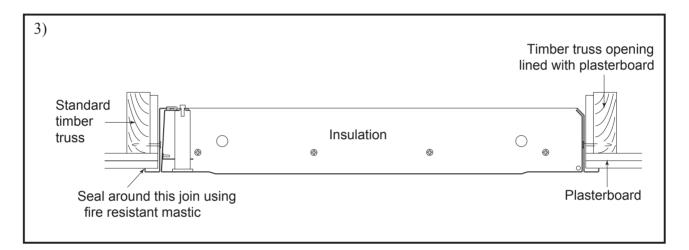
Product Information Sheet

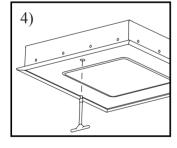
One Hour Fire Rated Drop Down Loft Access Door

CODE GL 270 F









Fitting Instructions:

- 1) Trim out a suitable opening and fix noggins spanning between trusses to form a clear opening of 562mm x 562mm.
- 2) Fit a layer of 12.5mm plasterboard 95mm up the edge of the joist. This leaves an opening of 537mm x 537mm.
- 3) The ceiling should preferably be fully finished and painted before installation of the unit. Offer up the door and frame in the open position ensuring it sits squarely and flush against the ceiling. Use 50mm long woodscrews to secure the frame through the 16 no. pre punched holes. Finally seal around the join between the frame and ceiling using a fire resistant mastic.
- 4) Close the door and lock the catch use the 'T' key provided.

MANTHORPE BUILDING PRODUCTS LTD MANTHORPE HOUSE **BRITTAIN DRIVE**

CODNOR GATE BUSINESS PARK

RIPLEY

DERBYSHIRE DE5 3ND TEL: 01773 303 000 FAX: 01773 303 300 EMAIL:

customercare@manthorpebp.co.uk

www.manthorpebp.co.uk

DRN M.R

without notice

Date 31.07.19

right to amend the specification

DRG No

Issue

The company maintains a policy of continuous development of its **MBP 8202** product range and reserves the

